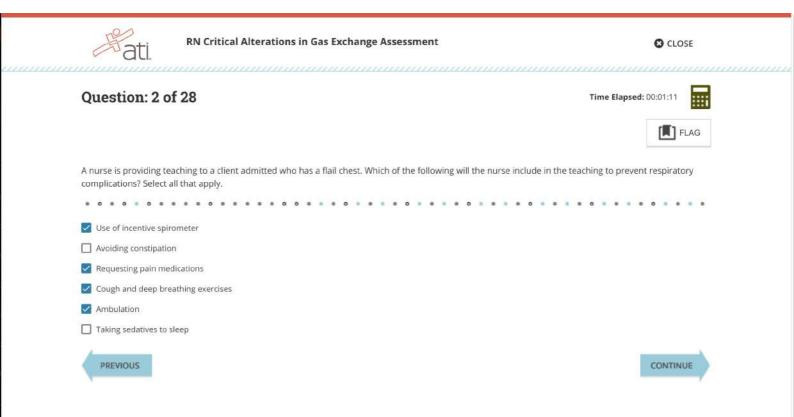

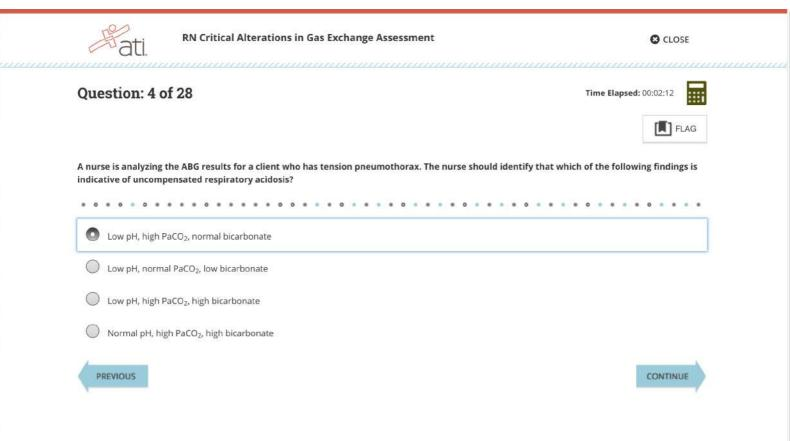
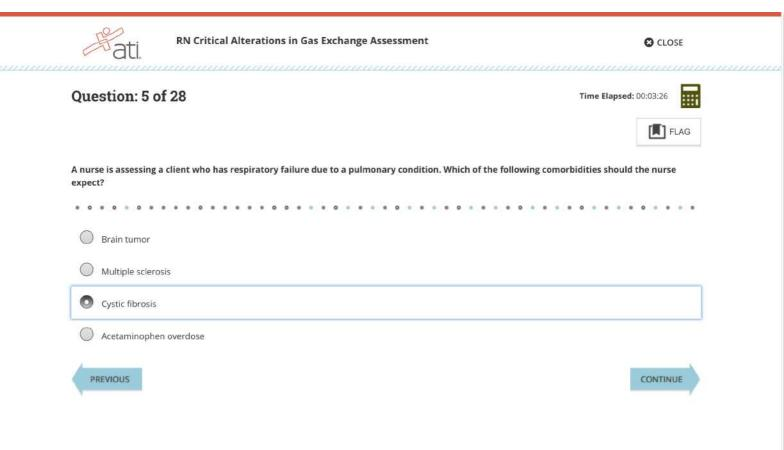
NEW GENERATION ATI ENGAGE ADULT MEDICAL SURGICAL RN 3.0. RN CRITICAL ALTERATIONS IN GAS EXCHANGE ASSESSMENT RESULTS

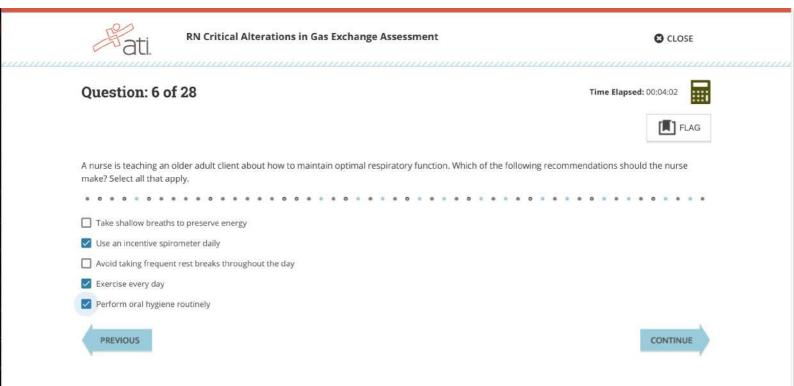
RN Critical Alterations in Gas Exchange Assessment	CLOSE
Question: 1 of 28	Time Elapsed: 00:00:35
	FLAG
nurse is planning care for an unstable client who has a possible tension pneumothorax. The nurse naging studies will be used to confirm the diagnosis?	e should expect that which of the following
Magnetic resonance imaging	
O Ultrasound	
Chest x-ray	
Computerized tomography	
Computerized tomography	CONTINUE
Computerized tomography	CONTINUE

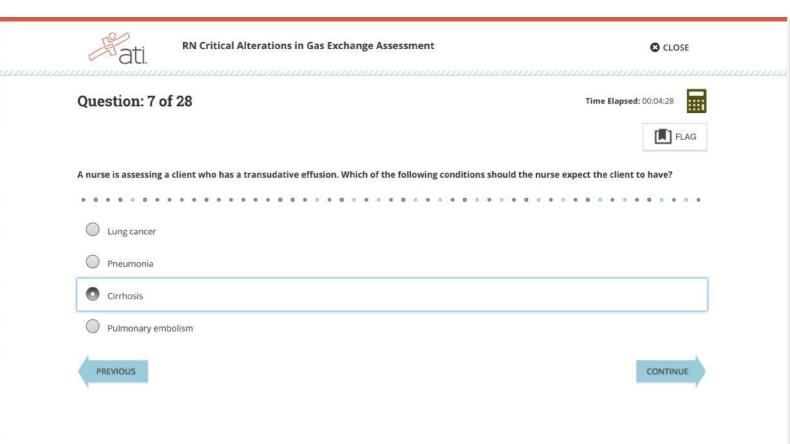












Pati.	RN Critical Alterations in Gas Exchange Assessment	CLOSE
Question: 8	3 of 28	Time Elapsed: 00:04:51
		FLAG
	ing a client who has a tension pneumothorax and received a tube thoracostomy pla ne nurse identify as an abnormality that should be reported?	aced to water seal. Which of the following
Bubbling du	uring expiration	
A rise in flui	id level with inspiration	
Absence of		
Pain at the i	insertion site	
PREVIOUS		CONTINUE

